

Exemplar Grade 7 Science Test Questions



Introduction

This booklet explains ACT Aspire® Grade 7 Science test questions by presenting, with their answer keys, sample questions aligned to each reporting category on the test. A key includes the question's depth-of-knowledge (DOK) level,¹ an explanation of the task posed by each question, a thorough explanation of correct responses, ideas for improvement, and more. The exemplar test questions included here are representative of the range of content and types of questions found on the ACT Aspire Grade 7 Science test. Educators can use this resource in several ways:

- Become familiar with ACT Aspire question types.
- See what typical questions in each ACT Aspire reporting category look like.
- Help reinforce or adjust teaching and learning objectives.
- Learn how ACT Aspire improvement idea statements can help students identify key skills they have not yet mastered.

The ACT Aspire Science tests focus on the assessment of science practices using real-world scientific scenarios. At the earlier grades, topics generally focus on everyday student discovery rather than formal science. The scenarios in the upper grade assessments include student investigations, formal scientific research, formal scientific data from references, and students or scientists providing competing explanations for real scientific phenomena.

The content of the tests includes material from biology (life sciences at the earlier grades), chemistry and physics (physical science at the earlier grades), and Earth/space sciences (such as geology, astronomy, and meteorology). Advanced knowledge in these areas is not required, but background knowledge acquired in general, introductory science courses may be needed to answer some of the questions in the upper grade assessments. The tests do not, however, sample specific content knowledge with enough regularity to make inferences about a student's attainment of any broad area, or specific part, of the science content domain. The ACT Aspire tests stress science practices over recall of scientific content, complex mathematics skills, and reading ability. To that end, the ACT Aspire Science tests assess science practices in three domains: Interpretation of Data; Scientific Investigation; and Evaluation of Models, Inferences, and Experimental Results.

Norman L. Webb, "Depth-of-Knowledge Levels for Four Content Areas," last modified March 28, 2002, http://facstaff.wcer.wisc.edu/normw/All%20content%20areas%20%20DOK%20levels%2032802.doc.

The ACT Aspire tests currently include selected-response (multiple-choice) questions, technology-enhanced items (online only), and constructed-response tasks. In the technology-enhanced items, students must carry out actions such as moving objects, typing in their answers, and manipulating bar and line graphs to provide their responses. The constructed-response tasks require students to produce, rather than select, a response. Constructed-response tasks assess complex reasoning or thinking skills by providing opportunities for students to explain, justify, critique, create, propose, produce, design, or otherwise demonstrate their knowledge and understanding in ways that are not typically assessed through selected-response items. Constructed-response tasks are scored according to scoring criteria unique to each item. The scoring criteria identify the specific information a student needs to include for a valid and complete response. Depending on the item, a holistic rubric may also be used to score the item. The holistic rubric is used to assess the overall proficiency of the response, allowing for differentiation among multiple skill levels. Some constructed-response tasks, called composite tasks, blend technology-enhanced or selected-response elements with open response.

Improvement Ideas

ACT Aspire includes simple improvement ideas at the reporting category (skill) level on student and parent reports. These improvement ideas are provided for the lowest performing skill for each subject tested. The skills are always ordered from highest performing to lowest performing based on the percentage of points correct. If the percentages for two or more skills are tied, the skill with the lower number of total points is displayed first.

Keep in mind that the order of skills listed on reports may not always be exemplary of where to focus learning. For example, the skills in which a student performed within the ACT Readiness Range may not always be listed first, and the skills in which a student did not perform within the ACT Readiness Range may not always be listed last. Also, keep in mind the total number of points possible in each skill when interpreting the percentage correct.

There are two levels of improvement idea statements (low and high) for ACT Aspire summative reporting. Low statements are given on the report if the student's lowest skill score is below the ACT Readiness Range for that particular skill. High statements are given on the report if the student's lowest skill score is at or above the ACT Readiness Range for that particular skill.

Answer Key

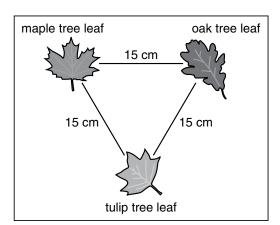
This section presents the grade, item type, DOK level, alignment to the ACT Aspire reporting categories, and correct response for each question. Each question is accompanied by an explanation of the question and the correct response as well as improvement idea statements for ACT Aspire Science.

Students investigated the feeding behaviors of 2 different types of caterpillars. Caterpillars are insects.

Investigation 1

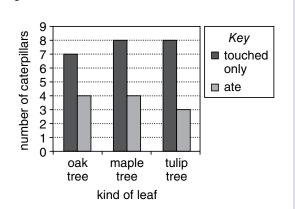
The students collected 6 oak tree leaves, 6 maple tree leaves, and 6 tulip tree leaves in a park. They placed 1 of each kind of leaf in 6 different boxes. The leaves were 15 centimeters (cm) apart in each box, and the leaves were about equal distances from the center of each box (see diagram).

Diagram



The students collected 18 webworm caterpillars from the park. They placed 3 of the caterpillars in the center of each box so the caterpillars did not touch any of the leaves. The students observed the caterpillars for 20 minutes. They recorded, for each kind of leaf, the number of caterpillars that touched the leaf without eating the leaf and how many ate from the leaf. Their results are shown in Figure 1.

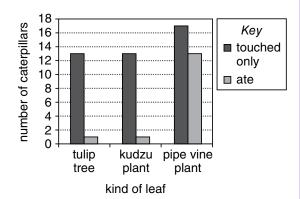
Figure 1



Investigation 2

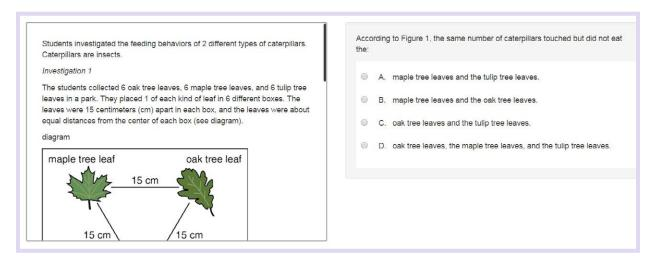
The students followed the procedure for Investigation 1, except they collected 6 tulip tree leaves, 6 kudzu plant leaves, and 6 pipe vine plant leaves and they collected 18 swallowtail caterpillars. Their results are shown in Figure 2.

Figure 2



Figures adapted from Heather S. Mallory, "Science in Your Own Backyard: Using Locally Abundant Caterpillars & Plants to Teach About Herbivory." ©2011 by National Association of Biology Teachers.

Question 1



Sequence	Grade	Question type	DOK level	Reporting category	Correct response
1	7	Selected Response	2	Interpretation of Data	A

This selected-response question requires the examinee to select data from a graph.

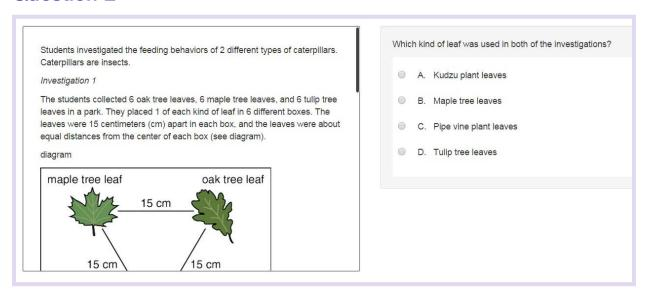
Correct Response

According to Figure 1, 8 caterpillars touched but did not eat the maple tree leaves, and 8 caterpillars touched but did not eat the tulip tree leaves. Answer option A is the correct response.

Improvement Idea Statements

Reporting category	Grade	Low statement (scored below ACT Readiness Range)	High statement (scored at or above ACT Readiness Range)
Interpretation of Data	7	Generate and interpret a greater number and variety of data presentations (scientific tables, line graphs, diagrams). Use trends to extend data in data presentations (interpolation, extrapolation).	Carefully consider the intended audience to determine the most accurate and useful way to present data. Use mathematical concepts (interpolation, extrapolation, slope) to interpret and extend from graphs.

Question 2



Sequence	Grade	Question type	DOK level	Reporting category	Correct response
2	7	Selected Response	1	Scientific Investigation	D

This selected-response question requires the examinee to understand the methods used in a simple experiment.

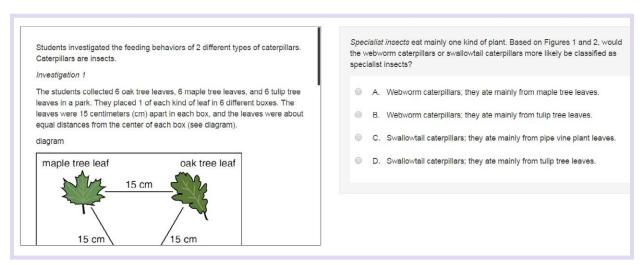
Correct Response

According to the procedures for Investigation 1 and Investigation 2, the kind of leaf used in both investigations was tulip tree leaves; therefore, answer option D is the correct response.

Improvement Idea Statements

Reporting category	Grade	Low statement (scored below ACT Readiness Range)	High statement (scored at or above ACT Readiness Range)	
Scientific Investigation			Generate hypotheses and then design and perform controlled experiments involving multiple variables to validly test the hypotheses. Evaluate experiments for possible sources of measurement error.	

Question 3



Sequence	Grade	Question type	DOK level	Reporting category	Correct response
3	7	Selected Response	3	Evaluation of Models, Inferences, and Experimental Results	С

This selected-response question requires the examinee to determine which conclusion is supported by the results of a simple investigation.

Correct Response

Answer option C is the correct response because according to Figure 2, the swallowtail caterpillars ate mainly pipe vine plant leaves (one kind of plant).

Improvement Idea Statements

Reporting category	Grade	Low statement (scored below ACT Readiness Range)	High statement (scored at or above ACT Readiness Range)
Evaluation of Models, Inferences, and Experimental Results	7	Compare and evaluate the results of scientific experiments and compare and evaluate competing scientific explanations. Examine ways to improve on scientific experiments and explanations.	Evaluate competing scientific explanations by generating predictions based on each explanation. Explain why the results of scientific experiments support or do not support a scientific explanation.